

MANUFACTURING COMPANY

KITCHEN MATS • ENTRANCE MATS • ACCESSORIES



CATALOG 2022 CATEGORY INDEX

FOOD SERVICE	PAGE
COOKLINE Red Cloud Black Cloud VIP Deluxe Red VIP Guardian	37 38 39 41
KITCHEN VIP Deluxe Black VIP Lite VIP Floormate VIP Tuffdek VIP Duralok VIP Topdek Sr VIP Topdek Jr VIP Prima Honeycomb	39 39 40 40 42 43 43 44
Ni-Rib Revers-A-Mat Slip-Guard <u>WALK-INS/RUNNERS</u> Ni-Rib Revers-A-Mat	45 46 47 45 46
Slip-Guard BARS/SERVICE AREAS Ridgescraper VIP Deluxe VIP Lite	47 21 39 39
VIP Tuffdek VIP Topdek Sr VIP Topdek Jr CUTTING BOARDS Plasti-Cut	40 43 43 48
Rubber-Cut ACCESSORIES Portamat Rack Flex-Tile Case Liner Hoses/Nozzles	47 49 49 50

COMMERCIAL	PAGE
<u>ENTRANCE</u>	
Marquis	4
Park Place	5
Camino Real	6/7
Ultra Berber	6/7
Cactus Patch	9
Digi Print Machine Washable	10 11
Social Distance	11
Cocoa Brush	13
Tire-Tex	14
Ridgescraper Logo	21
WALK-OFF/SCRAPER	
Bubble-Eze	11
Cocoa Brush	13
Needle-Rib	15
Tuf-Plush Chevron-Rib	16 16
Catalina	17
Waterwell Classic	18
Waterwell Parquet	18
Newport Backed	20
Fingertop	21
Ridgescraper	21
FLOOR PROTECTION	
Anchor-Runner	14
Pro-Tekt	29
	-23
<u>RESTROOM</u>	
Sani-Mate	34

INDUSTRIAL	PAGE
ANTI-FATIGUE Pinnacle Black Cloud Runner Walrus-Hide Comfort Zone Cushion Comfort Tredlite Cushion Diamond Dekplate Red Cloud	22 23 24 25 26 27 28 37
FLOOR PROTECTION Pro-Tekt Kleen-Rite Ezy Kleen Corrugated Rubber Corrugated Vinyl Diamond Plate Switchboard Diamond Plate	29 29 30 30 30 31 31
SPECIALTY Newport Unbacked Aqua Safety Runner Duratred Switchboard Tile Lock Enviro-Gym Tac-Mat Sani-Mate Dri-Dek Poly-Lok	19 19 28 32 33 33 34 34 35 36
ACCESSORIES Wonder-Grip	51

RECYCLED	
Tire-Tex	14
Enviro-Gym	33

<u>ACCESSORIES</u>	
Wonder-Grip	51
Stay-Put Backing	51
Hook & Loop	51
Double Face Tape	51

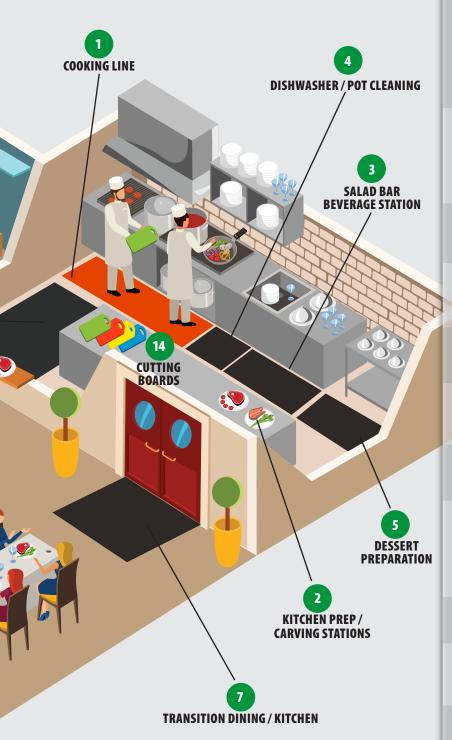
Catalog 2022 Type / Number Index

TYPE NO.	PRODUCT	PAGE
29	TIRE-TEX	14
29	RECESS FRAME	14
35	FINGER TOP	21
43	CACTUS PATCH	9
46	DIGI-PRINT	10
110/220	CASE LINER	49
200	DOUBLE FACE TAPE	51
300/301	HOOK & LOOP TAPE	51
305	STAY-PUT BACKING	51
307	WONDER-GRIP	51
402	SANI-MATE	34
501	RUBBER-CUT 1/2"	48
502	RUBBER-CUT 3/4"	48
503	RUBBER-CUT 1"	48
501P	PLASTI-CUT 1/2"	48
502P	PLASTI-CUT 3/4"	48
503P	PLASTI-CUT 1"	48
800	COCOA BRUSH	13
1000	CORRUGATED RUBBER 1/8"	30
1001	PRO-TEKT	29
1002	CORRUGATED RUBBER 1/4"	30
1008	KLEEN-RITE	29
1010	CORRUGATED VINYL	30
1011	EZY KLEEN VINYL	30
1025	TREDLITE 3/8"	27
1026	TREDLITE 5/8"	27
1027	TREDLITE MATS 3/8"	27
1028	TREDLITE MATS 5/8"	27
1031	DURATRED	28
1035	ENVIRO-GYM	33
1042	AQUA SAFETY	19
1050	ASTM CORRUG SWITCHBOARD	32
1051	DIAMOND PLATE	31
1052	SMOOTH TOP SWITCHBOARD	32
1053/1054	CUSHION DIAMOND DEKPLATE	28
1060	MIL DIAMOND SWITCHBOARD	31
1075	CUSHION COMFORT	26
1082	PINNACLE	22
1352	NEWPORT	20
1410	ULTRA-BERBER	6/7
1412	MARQUIS	4
1422	CAMINO REAL	6/7
1425	WATER WELL I CLASSIC	18
1426	WATER WELL II PARQUET	18

TYPE NO.	PRODUCT	PAGE
1435	SLIP-GARD	47
1437	CATALINA STANDARD	17
1438	TUF-PLUSH	16
1450	VINYL COIL LOGO MAT	18
1452	NEWPORT VINYL-COIL	19
1462	CATALINA PREMIUM	17
1470	MACHINE WASHABLE	11
1485	NEEDLE-RIB	15
1487	CHEVRON-RIB	16
1611	PARK PLACE	5
1625	RIDGESCRAPER	21
1631	NI-RIB	45
1640	REVERS-A-MAT	46
2200	BLACK CLOUD RUNNER	23
2200	BLACK CLOUD MATS	38
2300	WALRUS-HIDE	24
2500	COMFORT ZONE	25
2502	BUBBLE-EZE	11
2520	VIP DELUXE	39
2521	VIP LITE	39
2522	VIP TOPDEK SENIOR	43
2523	VIP PRIMA	44
2530	VIP TOPDEK JUNIOR	43
2535	HONEYCOMB	44
2540	VIP GUARDIAN	41
2553	FLEX-TILE	49
2554	DRI-DEK	35
2557	POLY-LOK	36
2560	TILE LOCK	33
3520	VIP FLOORMATE	40
3525	VIP TUFFDEK	40
3548	ANCHOR-RUNNER	14
4420	VIP DURALOK	42
5000	VIP RED CLOUD	37
5051	TAC-MAT	34
6477	PORTAMAT RACK	47
572-NOZ	NOZZLE/8155	50
724311	WATER HOSE	50
724546	WATER HOSE	50
724547	HOT WATER HOSE	50
MF-3B	ALUM FRAME 3/8"	13
MF-4B	ALUM FRAME 1/2"	13
	SOCIAL DISTANCE ADHESIVE MAT	12
	MAP	2/3

Location and recommendation floor plan choosing the best mat for the right application





PRODUCT RECOMMENDATIONS (1 – 14)

Best — VIP Deluxe Red, VIP Red Cloud, VIP Black Cloud, VIP Floormate

VIP Guardian Red, VIP Guardian Black, VIP Duralok Red

VIP Tuffdek Red, VIP Topdek SR Red, VIP Topdek JR Red

Best -

Deluxe Red/Black, Guardian Red/Black, Red Cloud, Black Cloud

Tuffdek Red/Black, Reverse-A-Mat

Topdek SR Red/Black, Topdek JR Red/Black

Best — Guardian Red/Black, Ridge Scraper

Better — Bubble EZE

Good— Revers-A-Mat, Ni-Rib

Best — Tuffdek, Duralok

Better — Topdek SR, Guardian

Good - Topdek JR., Ni-Rib

Best — Guardian, Honeycomb

Better — Topdek SR, Topdek JR

Good -- Prima Black, Ni Rib

Best — Slip Guard

Better — Ni-Rib

Good — Revers-A-Mat

Best — Guardian, Black Cloud, Red Cloud

Better — Tuffdek, Revers-A-Mat

Good — Topdek JR, Topdek SR

Best —

Black Cloud, Deluxe Black, Duralok Black

6

Guardian Black, Tuffdek Black, VIP Lite Black, Floormate Black

Good —

Topdek SR, Topdek JR, Prima Black

Best — Guardian

Better — Revers-A-Mat, Ni-Rib, Ridge Scraper

Good — Topdek SR, Topdek JR, Bubble EZE

Best — Black Cloud, Cushion Comfort

10 Better — Tredlite

Good — Bubble EZE

Best — Sani-Mate

Better — Finger Top, Ridge Scraper

Good — Bubble EZE

Camino Real, Marquis, Ridge Scraper, Tuf Plush, Cocoa Brush

Water Well 1, Water Well 11, Machine Washable, Chevron, Digi Print

Catalina, Needle Rib, Finger Top, Bubble EZE

 $50' \times 5/8''$ Hot Water Hose, $25' \times 5/8''$ Hot Water Hose, Nozzles, Portamat Rack, Flex Tiles, Case Liners

Plasti-Cut, Rubber-Cut 14



BEL-AIRE COLLECTION

TYPE 1412
MARQUIS



Incredibly Durable.

LOBBIES

FOYERS

ENTRANCES

CUSTOM SIZES

LOGOS

Spirit

Celtic Gray

Basalt

X-Ray

Black Pearl

Blanched Almond

Marigold

Crandon

Rainforest

Chili Pepper

Sapphire


1412 MARQUIS commercial HIGH TRAFFIC carpet provides excellent service indoors. Our standard selection of colors have been specially designed to maximize hiding dirt, as well as enhancing aesthetics.

- Stay-Put Backing Helps Hold Carpet in Place
- Optional Heavy Duty Nosing available in Black and Brown
- Made to Order: Please Request Quote

- Traps Dirt and Moisture
- Tufted Cut Pile Nylon
- Unlimited Sizes Available
- 5 Year Warranty



*Over 100 colors available. For Specifications please refer to page 6.



1611 PARK PLACE roll-up aluminum rail mat is highly fashionable and will aesthetically enhance any entrance or foyer.

- Available for Surface or Recessed Applications
- Thermoplastic Hinge Reduces Walking Noise
- Includes Aluminum Recess Frame for New Recessed Concrete Installations or Vinyl Frame for Surface Applications.
- Carpet or Vinyl Replaceable Strip Inserts
- Positive Anti-Slip Protection
- Effectively Traps Dirt
- Extremely Durable

1611 PARK PLACE Aluminum Rail Roll-Up Entrance System. Approx. 3/8" thick

Size Estimated Weight

Made to Order 3.5 lbs/sq ft

Some competitive brands are very similar to Park Place, and although replacement strips look alike, different brands are not interchangeable and may not fit. Please verify compatibility prior to ordering replacement parts.

Anodized Aluminum Colors

Mill Finish

BEL-AIRE COLLECTION TYPE 1611 PARK PLACE

Textured Vinyl Colors

Gray

Black

Blue

Beige

Brown

LOBBIES
FOYERS
ENTRANCES

CUSTOM SIZES

Carpet Colors

Charcoal

Black

Midnight

Espresso


Java

Hunter

Mauve

Black Cherry

5



BEL-AIRE COLLECTION

TYPE 1410 ULTRA BERBER

1410 ULTRA-BERBER is a high performance commercial grade Berber, ideal for use where SPIKE RESISTANT floor covering is desired.

- Indoor/Outdoor Use
- Traps Dirt and Moisture
- UV Resistant

CUSTOM SIZES and LOGOS

3 Year Warranty

UV Resistant

Needlepunch Polypropylene

plain or customized with LOGO.

Needlepunch Polypropylene

STAY-PUT backing helps hold carpet in place

Indoor/Outdoor Use

- Optional HD Edging (black or brown)
- 3 Year Warranty

	1410 ULTRA-BERBER - FLOOR (COVERING: 1/2" thick
Size	Estimated Weight	Edge Finish
3′ x 5′	15 lbs	1-1/2" Optional Bevel (brown or black)
4' x 6'	24 lbs	1-1/2" Optional Bevel (brown or black)
Rolls		
79" wide	1 lbs/sq ft	1-1/2" Optional Bevel (brown or black)
158" wid	e 1 lbs/sq ft	1-1/2" Optional Bevel (brown or black)

Ultra Berber is Ideal for **Covering Large** Spaces.



1422 CAMINO REAL commercial HIGH TRAFFIC carpet provides excellent service,

both indoors or out. Hobnail design offers superior scraping to trap dirt and moisture. Available both

Traps Dirt and Moisture

Optional HD Edging

BEL-AIRE COLLECTION

TYPE 1422 CAMINO REAL



Camino Real entrance & logo mats are made with "stay-put" backing to help

reduce movement.

LOBBIES **FOYERS ENTRANCES**

CUSTOM SIZES

LOGOS

1422 CAMINO REAL - FLOOR COVERING: 1/2" thick

Size **Estimated Weight Edge Finish** 3' x 5' 15 lbs 1-1/2" Optional Bevel (brown or black) 4' x 6' 24 lbs 1-1/2" Optional Bevel (brown or black) Rolls 79" wide 1 lbs/sq ft 1-1/2" Optional Bevel (brown or black)

1-1/2" Optional Bevel (brown or black) Max Length 100 ft 158" wide 1 lbs/sq ft

1410 ULTRA BERBER

Ideal floor covering for large areas.

1422 CAMINO REAL BERBER

Designed for use as an entrance mat, plain or with custom logo.

BERBER COLORS: ULTRA BERBER & CAMINO REAL

Hunter Green Sky Blue Autumn **Kelly Green** Blue Azure Midnight Black Gray **Bright Red** Beige Taupe Turquoise Burgundy Natural Verdi Crimson Orange Sea Green Walnut Pink **Purple** Garnet White **Royal Blue** Gold Yellow Charcoal Zinc

BEL-AIRE COLLECTION BERBER

TYPE 1410
ULTRA BERBER
TYPE 1422
CAMINO REAL









BEL-AIRE COLLECTION: PRODUCT SPECIFICATIONS

"1412 MARQUIS"		
Face Fiber	Dupont Antron Legacy Nylon/ 6.6 Tufted Pile	
Texture	Tufted Cut Pile	
Face Weight	42 oz/sq yd	
Pile Height	0.292 in	
Total Weight	80 oz/sq yd	
Available Sizes	Unlimited	
Overall Height	0.44 in	
Secondary Back	PVC Coated Polyester Stay-Put Antiskid Grid	
Primary Back	Woven Polyproylene	
Edge Option	PVC Vinyl Bevel Edge 1"	
Outdoor Use	Not Recommended	
Scrape Action	Moderate	
Surface Wear Warranty	5 Year	
Anti Static	Yes	
Flammability	Pill Test DOC-FF-I-70	
Logos	Yes, Inlaid:	
Field Colors	6 colors on page 2	
Logo Colors	6 colors on page 2	

"1410	ULTRA BERBER"
Face Fiber	100% Solution Dyed UV Stable Polypropylene
Texture	Hobnail Pattern
Face Weight	52 oz/sq yd
Pile Height	0.375 in
Total Weight	93 oz/sq yd
Available Sizes	Unlimited
Overall Height	0.50 in
Spike Resistant	Yes. Golf Clubs/Pro Shops
Primary Back	Natural/Synthetic Composite Rubber
Edge Option	PVC Vinyl Bevel Edge 1"
Outdoor Use	Yes. UV Resistant
Scrape Action	Excellent
Surface Wear Warranty	3 Year
Anti Static	No
Flammability	Pill Test DOC-FF-I-70
Logos	Yes, Inlaid:
Field Colors	Colors on page 5
Logo Colors	Colors on page 5

LEED v4 EQ Credit: Enhanced Indoor Air Quality Strategies – Entryway Systems

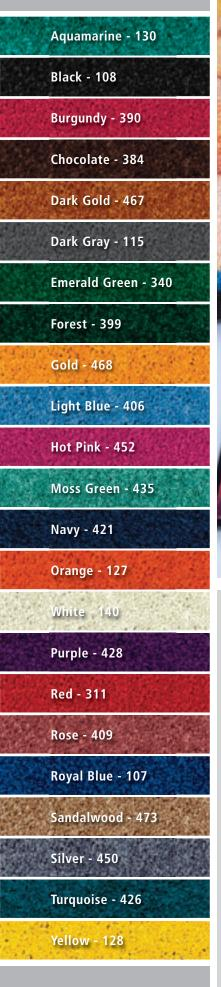
Have in place a permanent entryway system at least 10 feet (3 meters) long in the primary direction of travel to capture dirt and particulates entering the building at regularly used exterior entrances. 1-2 points

APPLICABLE PRODUCTS

CAMINO REAL
MARQUIS
PARK PLACE
TIRE-TEX
ULTRA BERBER

"1422 CAMINO REAL"		
Face Fiber	100% Solution Dyed UV Stable Polypropylene	
Texture	Non Woven Hobnail Needlepunch	
Face Weight	52 oz/sq yd	
Pile Height	0.50 in	
Total Weight	103 oz/sq yd	
Available Sizes	Unlimited	
Overall Height	0.64 in	
Secondary Back	PVC Coated Polyester Stay-Put Antiskid Grid	
Primary Back	Natural/Synthetic Composite Rubber	
Edge Option	PVC Vinyl Bevel Edge 1"	
Outdoor Use	Yes	
Scrape Action	Excellent	
Surface Wear Warranty	3 Year	
Anti Static	Yes	
Flammability	Pill Test DOC-FF-I-70	
Logos	Yes, Inlaid:	
Field Colors	Colors on page 5	
Logo Colors	Colors on page 5	

"1611	PARK PLACE"
Tread Rails	6063-T52 Aluminum
Aluminum Finish	Mill or Anodized
Rail Spacing	2" on center
Rail Hinge	Polyprene Rubber
Tread Inserts	Nylon Carpet or Diamond Peek Vinyl
Total Weight	3.5 lbs/sq. ft.
Load Weight	300 lbs/wheel rolling load
Available Sizes	Unlimited – Large areas may require several sections
Application	Surface or Recess
Overall Height	3/8"
Edge Option Recess	Stub/Vinyl filler
Edge Option Surface	Vinyl (Black) or Aluminum: mill finish or anodized
Logos	Not available





43 CACTUS PATCHComputer Printed Logo Mat

Unique blend of nylon fibres provide superior scraping action against dirt and debris. High-quality dyes offer brilliant color fastness and image durability. Strong rubber backing provides maximum durability in high traffic applications

- Captures Dirt
- Maximum Durability
- Eye-Catching
- Vinyl Smooth Backed

CACTUS PATCH					
Size	Estimated Weight				
2′ x 3′	3 lbs				
3′ x 5′	8 lbs				
3′ x 10	15 lbs				
4' x 6'	12 lbs				
2' x 3' 3' x 5' 3' x 10	3 lbs 8 lbs 15 lbs				

CACTUS PATCH

TYPE 43
ECONOMICAL
LOGO MAT

ENTRANCEWAYS
HALLWAYS
LOBBIES
SERVICE COUNTERS

Anywhere you want your logo to be seen!





46 DIGI-PRINTComputer Printed Logo Mat

Create a totally personalized image of your business.

- Easy to Clean
- Rubber Cleated Backed
- Vibrant Colors
- Continuous Filament Nylon Yarn
- Machine Washable

	46 DIGI-PRINT: 7/16"	thick
Nominal Size	Approx. Actual Size	Estimated Weight
3' x 4'	(35" x 47")	7 lbs
3' x 5'	(35" x 59")	9 lbs
3' x 10'	(35" x 119")	18 lbs
4' x 6'	(45" x 69")	15 lbs
4' x 8'	(45" x 95")	20 lbs

Other sizes available.

Note: This product is MADE TO ORDER and will require extended lead time.

Sizes are approximate, actual dimensions can vary.

Shrinkage of 3 to 5% or more is common. See more logo mats on pages 2, 4, 5, 8, 11, 19.

DIGI-PRINT

TYPE 46
LOGO MAT

Eye Catching Appearance.

INDOOR
ENTRANCES

CORPORATE
IMAGE

ADDED SAFETY

CUSTOM LOGOS

High
Performance
and
Durability.



2502 BUBBLE-EZE – Raised Bubble Safety Mat

- Durable Molded Rubber
- Light Anti-Fatigue Qualities


Slip Resistant Surface

- Molded Bevel Edges
- 2502 BUBBLE-EZE: 3/8" thick

Size	Estimated Weight
18" x 24"	5 lbs
24" x 36"	8 lbs
30" x 60"	18 lbs
30" x 10 ft*	43 lbs
30" x 20 ft*	84 lbs

Note – Not suitable for use in greasy areas.

*Note - This mat is fused and will show a seam.



1470 MACHINE WASHABLE Cleated Rubber Backed Mat

Fade Resistant

- May be Cleaned in Commercial Washing Machines
- Cleated Back Minimizes Movement
- ♦ Indoor Use Only Traps Dirt and Moisture at the Door
- Nitrile Rubber for Durability

1/70	MACHINE	WASHABLE	2/8" thick
1470	MACHINE	WASHIADLL	. 3/0 HIICK

Nominal Size	Appr Actual Size	Estimated Weight
2' x 3'	(24" x 35")	4 lbs
3' x 4'	(35" x 47")	7 lbs
3' x 5'	(35" x 59")	9 lbs
3' x 10'	(35" x 119")	18 lbs
4' x 6'	(45" x 69")	14 lbs
4' x 8'	(45" x 95")	19 lbs
36" wide	(35" wide)	2 lbs/lin ft
48" wide	(45" wide)	3 lbs/lin ft

SCRAPER MATS

TYPE 2502
BUBBLE-EZE

HOSTESS STATIONS
CASHIER STATIONS
CHECK STANDS
BEHIND COUNTERS



CARPET MATS

TYPE 1470
MACHINE
WASHABLE

INDOOR ENTRANCES
HIGH TRAFFIC
CLEATED BACKING
DURABLE NYLON

Black Steel

Black Mink

Brick

Burgundy

Midnight

Red

Green

Grey

1



SOCIAL DISTANCE – Adhesive Matting Product

- Absorbent Polypropylene Surface
- Use Indoor / Outdoor
- Approx. 1/16" thick, low profile good for wheelchairs and walkers
- Adhesive backing
- Backing won't leave residue or damage floors upon removal
- Stays in place Will not peel or curl up
- Storage temp range between32 degrees F and 120 degrees F
- Light weight matting for heavy traffic areas – will last approx. three months

Description	Part Number	Pack	Weight	Case Height	Case Width	Case Length
Thank You For Practicing Social Distance size 25" x 36"	325SDM	Each	5 lbs.	6.5"	6.75"	38.5"
One Way Please size 17" x 24" (Vertical)	2417SMLM	4	2 lbs.	1"	17.5"	24.5"
Thank You For Covering Your Face size 17" x 24" (Vertical)	2417SMLM	4	2 lbs.	1″	17.5"	24.5"
Sanitize Your Hands size 17" x 24" (Horizontal)	2417SMLM	4	2 lbs.	1″	17.5"	24.5"
Please Wash Your Hands size 17" x 24" (Horizontal)	2417SMLM	4	2 lbs.	1″	17.5"	24.5"
Thank You for Practicing Social Distance size 17" x 24" (Horizontal)	2417SMLM	4	2 lbs.	1″	17.5"	24.5"
Play It Smart Stay 6 FT. Apart size 9" x 9"	99SMLM	10	5 lbs	1"	9"	12"

F.O.B. Azusa California 91702

SOCIAL DISTANCE

ADVANTAGES

STICKS TO MOST
COMMERCIAL
FLOOR SURFACES
INCLUDING
CONCRETE,
LINOLEUM,
CERAMIC TILE,
QUARRY TILE
AND LAMINATED
FLOORS

MATS CAN BE
LEFT IN PLACE
WHILE SWEEPING,
MOPPING OR
USING FLOOR
SCRUBBERS
WITHOUT
AFFECTING THE
PERFORMANCE OF
THE MATS



SCRAPER MATS

COCOA BRUSH



800 COCOA BRUSH - Vinyl Backed

- 100% Natural Cocoa Fibers
- Excellent Scraping Action
- Vinyl Backed to Protect Floors
- Use in Weather Protected Areas
- Optional Heavy Duty Bevel Edge (Brown)
- Cleans Easily with Vacuum
- Available Plain or with Logo

HILLIAN AL	100
Optional Heavy Duty (Brown) Bevel Edge Adds Safety.	

LOBBIES
FOYERS
ENTRANCES
SCHOOLS
CHURCHES



	800 COCOA BRUSH: 5/8" thick					
Size Est		Estimated Weight	Edge Finish			
	2' x 3'	9 lbs	no borders - order separately			
	3' x 4'	17 lbs	no borders - order separately			
	3′ x 5′	20 lbs	no borders - order separately			
	3' x 6'	24 lbs	no borders - order separately			
4' x 6' 34 II		34 lbs	no borders - order separately			
_	Roll					
	78" x 40 ft	326 lbs	no borders - order separately			

Customize this product with Message or Logo. Also available in Special Cuts. Recess Aluminum Frame - see listing under Tire-Tex below — model MF-4B.



29 TIRE-TEX Carpet Tile

- Indoor/Outdoor Use
- 5 Year Surface Wear Warranty
- Golf Spike Resistant

- Made from Recycled Truck Tires
- Reinforced Rubber Backing
- Vacuum or Sweep to Clean

ι Δ	TIDE	TEV	100	FC	21011	41 1 1	

23 111	te lex liees. 5/6 t	IIICK
Size	Estimated Weight	Description
12" x 12"	2 lbs	Case quantity 25 Also sold individually
Accessories		
Adhesive	12 lbs / gal	Covers approx. 125 sq ft
MF3B Recess Alum Frame - 3/8" full bar length 20' - 6"	_	For use with Tire-Tex, special cut available*
MF4B Recess Alum Frame - 1/2" full bar length 20' - 6"	_	For use with Cocoa Brush, special cut available*

Special cut frames are furnished with mitered 90 degree corners, anchors and connecting pins.

Recess frames can only be used for new concrete installations.



3548 ANCHOR-RUNNER – Extra Heavy Duty Protection

Heavy Gauge Transparent Vinyl

- Light Textured Surface Adds Safety
- Rigid Anchor Points Help Hold it in Place on Most Carpets

3548 ANCHOR-RUNNER: 5/16" thick

Size Estimated	Weight
36" x 50 ft 122 lk 48" x 50 ft 154 lk	

Also available in Special Cuts.

SCRAPER MATS

TYPE 29
TIRE-TEX





CARPET PROTECTOR

TYPE 3548

ANCHOR-RUNNER

Use in Offices, Hallways, Aisles and more.

PROLONG CARPET LIFE REDUCE MAINTENANCE TRANSPARENT

A Transparently Better Solution to Carpet Wear.



CARPET-MATS TYPE 1485 NEEDLE-RIB

The Best **Selling Commercial** Mat.

FOYERS

Charcoal

Red

Gray

ENTRANCES

1485 NEEDLE-RIB Non-woven polypropylene sculptured ribs actively scrape dirt from shoes and conceals it between the ribs until cleaning.

152 lbs

192 lbs

- ♦ 100% Polypropylene
- ❖ Vinyl Backed keeps Moisture from Floor

48" x 60 ft

72" x 60 ft

Stain and

- Effectively Traps Dirt
- Extremely Durable

l Fade Resistant		Indoor or Outdoor Use		ALCOHOLOGICA PROCESSOR	
	1485 NEEDLE-RIB	Approximately 3/8" thick		Blue	
	Size	Estimated Weight		The state of the s	
	2' x 3'	5 lbs	_		
	3' x 4'	9 lbs		Green	
	3' x 5'	11 lbs		environment of the second second second	
	3' x 10'	20 lbs			
	3' x 6'	12 lbs			
	4' x 6'	17 lbs		Brown	
	4' x 8'	20 lbs		ech in a lange to propose where a principal contract of	
	Rolls		_		
_	36" x 60 ft	115 lbs			

Also available in special cuts.



1438 TUF-PLUSH OLEFIN

- 100% Olefin, Easy to Clean
- Vinyl Backed

- Fade and Stain Resistant
- Outstanding Absorption

1438 TUF-PLUSH Premium Olefin Mat: 3/8" thick

Size	Estimated Weight	
2′ x 3′	5 lbs	
3' x 4'	10 lbs	
3′ x 5′	11 lbs	
3' x 10'	20 lbs	
4' x 6'	17 lbs	
Rolls		
36" x 60 ft	111 lbs	
48" x 60 ft	142 lbs	

Also available in Special Cuts.

CARPET MATS TYPE 1438 TUF-PLUSH

Tuf-Plush Colors

Black

Charcoal

INDOOR ENTRANCES
HIGH TRAFFIC
FLOOR PROTECTION
ENHANCE SAFETY



1487 CHEVRON-RIB HERRINGBONE

- 100% Polypropylene, Easy to Clean
- Course Fibers Scrape Debris from Shoes
- Fade and Stain Resistant
- Vinyl Backed

1487 CHEVRON-RIB High Traffic Mat, 3/8" thick

Size	Estimated Weight
2′ x 3′	5 lbs
3' x 4'	10 lbs
3′ x 5′	11 lbs
4' x 6'	16 lbs
4' x 8'	22 lbs
3' x 10'	20 lbs
Rolls	
36" x 60 ft	115 lbs
48" x 60 ft	146 lbs
72" x 60 ft	227 lbs

Also available in Special Cuts.

CARPET MATSTYPE 1487

CHEVRON-RIB

Chevron Colors







Charcoal



CATALINA OLEFIN Walk Off Mats – Standard or Premium

Indoor/Outdoor carpet mats trap dirt and moisture at the door.

❖ Fade Resistant

Cleans Easily with a Vacuum or Hose

Vinyl Backed

Dries Quickly

CATALINA 1437 STANDARD DUTY: 5/16" thick		CATALINA 1462 PREMIUM DUTY: 3/8" thick	
Size Estimated Weight		Size	Estimated Weight
2' x 3'	5 lbs	2' x 3'	6 lbs
3' x 4'	8 lbs	3' x 4'	9 lbs
3' x 5'	11 lbs	3' x 5'	12 lbs
3' x 6'	12 lbs	3' x 6'	13 lbs
3' x 10'	20 lbs	3' x 10'	21 lbs
4' x 6'	16 lbs	4' x 6'	17 lbs
4' x 8'	20 lbs	4' x 8'	22 lbs
4' x 10'	24 lbs	4' x 10'	26 lbs
Rolls		Rolls	
36" x 60 ft	105 lbs	36" x 6	0 ft 118 lbs
48" x 60 ft	149 lbs	48" x 6	0 ft 146 lbs
72" x 60 ft	208 lbs	72" x 6	0 ft 211 lbs

Also available in Special Cuts.

CARPET MATS

TYPE 1437

CATALINA

STANDARD

TYPE 1462
CATALINA
PREMIUM



ENTRANCES
TRANSITION
AREAS
FLOOR
PROTECTION
ENHANCE

Red		
Charcoal		
Blue		
Brown		

Chocolate



WATER WELL Walk Off & Entrance Mats – Classic or Parquet

Indoor carpet mats trap dirt and moisture at the door. Skid resistant.

- ♦ 100% polypropylene
- Cleans Easily with a Vacuum or Hose
- Rubber Molded Backing
- Traps More Than 1-1/2 Gallons of Water per sq. yard

1425 WATER WELL I - CLASSIC 3/8" thick		1426 WATER WELL II - PARQUET 3/8" thick		
Size	Estimated Weight	Size	Estimated Weight	
2' x 3'	5 lbs	2' x 3'	5 lbs	
3' x 4'	8 lbs	3' x 4'	8 lbs	
3' x 5'	13 lbs	3' x 5'	13 lbs	
3' x 10'	20 lbs	3' x 10'	20 lbs	
4' x 6'	23 lbs	4' x 6'	23 lbs	
4' x 10'	26 lbs	4' x 10'	26 lbs	

Custom sizes are not available for this product.

CARPET MATS TYPE 1425 WATER WELL I

Classic Colors

Blue

Gray

Pepper

Walnut

ENTRANCES
HIGH TRAFFIC AREAS
FLOOR PROTECTION
ENHANCE SAFETY

TYPE 1426
WATER WELL II

Parquet Colors

Charcoal

Navy

Walnut



1452 NEWPORT Un-Backed Vinyl Coil Runner

1452 VINYL-COIL SCR

Estimated Wei

8 lbs 12 lbs

31 lbs / lf

43 lbs / lf

- ❖ 3/8" Overall thickness
- Un-backed vinyl no edging
- Indoor / Outdoor use for barefoot traffic

Size

3' x 5'

4' x 6'

Rolls 36" x 20 ft

48" x 20 ft

- Helps prevent slip & fall accidents.
- Shake or rinse to clean dries quickly.
- Great for use in locker rooms, showers, poolside, and other wet areas

Also available

in Special Cuts.

Available in brown or gray

*	Available in brown or gray
RAPER	: 3/8" thick
ight	Edge Finish
	no borders
	no borders

no borders

no borders





LOGO OPTION: We offer custom logos on our Type 1450 Vinyl-Coil (same mat as 1452 but with Vinyl Backing)





SCRAPER MATS

TYPE 1042 **WET AREA**

Wet Area Colors

Blue

Brown

1042 AQUA SAFETY RUNNER


- Low profile
- Open back provides excellent drainage
- Provides safety for barefoot traffic
- Indoor / Outdoor use

- Easy to clean
- Use in showers, locker-rooms, poolside, saunas, or any wet area
- ¼" Overall thickness
- * Available in brown or blue

1042 SAFETY-WALK WET AREA 3200: 1/4" thick

Size	Estimated Weight	Edge Finish
36" x 50 ft	110 lbs	no borders
48" x 50 ft	160 lbs	no borders

Borders cannot be added to this product.



1352 NEWPORT Backed Vinyl Coil MAT

- ❖ 3/8" Thick
- Vinyl backed mat.
- Low profile edge on all 4 sides
- Indoor / Outdoor
- Shake, vacuum, or rinse to clean
- Scraping action traps dirt, debris, & moisture at the door
- Available in black, brown, and gray

rinse to	clean				
1352 N	IEWPORT 9	CRAPER.	3/8"	thick	МАТ

1332 1	ALVVI ONI SCHALEN. S/O	CHICK IVIAI	
Size	Estimated Weight	Edge Finish	
2' x 3'	6 lbs	Bevel 4 sides	
3' x 5'	15 lbs	Bevel 4 sides	
4' x 6'	24 lhs	Bevel 4 sides	



1352 NEWPORT Backed Vinyl Coil RUNNER

- ❖ 3/8" Overall thickness
- ❖ Vinyl backed runner NO EDGING
- Indoor / Outdoor use, recommended for mild traffic areas.
- Shake, vacuum, or rinse to clean
- Scraping action traps dirt, debris & moisture at the door
- * Available in black, brown, and gray

1352 NEWPORT SCRAPER: 3/8" thick RUNNER

Size	Estimated Weight	Edge Finish
36" x 5'	12 lbs	No edging
36" x 10'	22 lbs	No edging
36" x 20' r	oll 42 lbs	No edging

SCRAPER MATS TYPE 1352 NEWPORT®



Black


Brown

MEDIUM TRAFFIC

SAFE FOOTING

EASY TO CLEAN

DURABLE VINYL COIL





35 FINGER TOP – Flexible Raised Finger Mat

- Durable Molded Rubber
- Bevel on all Sides for Safety
- Built-in Moisture Dam helps Retain Water Weather
- Indoor/Outdoor Use
- Also Works as Anti-Fatigue Mat
- Excellent Scraping Action in any

35 FINGER TOP: 5/8" thick		
Size	Estimated Weight	
24" x 32"	11 lbs	
32" x 39"	18 lbs	
36" x 72"	38 lbs	

COLOR: BLACK







1625 RIDGESCRAPER – Heavy Duty Rubber Safety Mat

- Indoor/Outdoor Use
- Promotes Safety
- Cleated Backing Helps Prevent Movement
- Now available with logos


- Reduces Slips and Falls
- Resilient for Worker Comfort
- Tapered Edge 4 Sides

1625 RIDGESCRAPER: 3/8" thick

	Size	Estimated Weight	<u></u>
	3' x 5'	22 lbs	
	4' x 6'	30 lbs	COLOR: BLACK (Blain Mats)
* This mat is fused and will sh	3' x 10'*	44 lbs	COLOR: BLACK (Plain Mats) LOGO MATS: MANY COLORS

SCRAPER MATS

TYPE 35
FINGER TOP



ENTRANCES

BEHIND COUNTERS

WORK STATIONS

RESTROOMS

SCRAPER MATS


TYPE 1625
RIDGESCRAPER



This product available with CUSTOM LOGOS. Please request quote, information, etc.



ANTI-FATIGUE TYPE 1082 PINNACLE



UPSCALE LOOK

ULTRA THICK

HIGH HEEL RESISTANT

HI-QUALITY BERBER

DEPARTMENT STORES

HOTELS

Charcoal

PHARMACIES

1082 PINNACLE - Upscale Berber Anti-Fatigue Floor Covering

❖ Commercial Grade Berber Laminated onto Quality Sponge

Exceptional Worker Comfort

Standard and Custom Sizes

10	82 PINNACLE: 1" t	thick
Size	Estimated Weight	Edge Finish
3' x 5'	24 lbs	Tapered Edge
4' x 6'	39 lbs	Tapered Edge
Special Cut		
39-1/2" wide	6 lbs / lf	Square Edge*
79" wide	11 lbs / lf	Square Edge*
158" wide	22 lbs / lf	Square Edge*

^{*} Optional tapered edge may be added at no extra cost, please specify at time ordering.

Note: This product is MADE TO ORDER and will require extended lead time.

Not for use in wet areas.



Additional color selections available – see page 7 (1410 & 1422) colors.



ANTI-FATIGUE
TYPE 2200
BLACK

CLOUD-RUNNER

CUSTOM CUT

KITCHENS

BEHIND COUNTERS

ASSEMBLY LINES

PREP AREAS

INDUSTRIAL

COMMERCIAL



2200 BLACK CLOUD-RUNNER - Anti-Fatigue Nitrile Runner

- Grease Proof Nitrile Formula
- Lightweight and Easy to Clean
- Non-Absorbent Closed Cell Formula
- Tapered Safety Edge

- Textured Surface Prevents Slips
- Continuous Lengths for Larger Areas
- Ultimate Anti-Fatigue Comfort


2200 BLACK CLOUD-RUNNER: 3/4" thick

Size	Style	Estimated Weight
24" x 75 ft	Solid or With Holes	134 lbs
36" x 75 ft	Solid or With Holes	198 lbs
48" x 75 ft	Solid or With Holes	291 lbs

THIS PRODUCT IS AVAILABLE IN CUSTOM LENGTHS and CUSTOM CUTS

SOLID TOP
or with
DRAIN HOLES.

Available in





Color: Black

2300 WALRUS HIDE

Quite possibly one of the most versatile Anti-Fatigue mats available today. We've combined the top selling Anti-Fatigue mat with a patented Anti-Slip surface coating which yields an extremely comfortable mat available in standard mat sizes as well as seamless custom applications.

- Closed Cell Sponge with Ultra Durable Anti-Slip Top Coat
- Seamless Top

- Easy to Clean Surface
- Custom Shapes
- Insulating

Safety Edge Reduces Tripping

73					

Size	Estimated Wt
3' x 4'	11 lbs
3' x 5'	13 lbs
Custom Sizes	.8 lbs/sq ft

ANTI-FATIGUE TYPE 2300 WALRUS HIDE

2-Year Pro-rated Wear Warranty

Extraordinary Anti-Fatigue Mat.

INDUSTRIAL


COMMERCIAL

WORK STATIONS

CASHIER STATIONS

WALL to WALL





ANTI-FATIGUE TYPE 2500 COMFORT ZONE



CHECK STANDS
WORK STATIONS
ASSEMBLY LINES
BEHIND COUNTERS
INDUSTRIAL AREAS
INTERLOCKING

2500 COMFORT ZONE– Interlocking Rubber Anti-fatigue Mats

- ❖ Molded Rubber
- ❖ Molded Bevel Safety Edge
- Single or Connectable Sections
- Grease Resistant

- Anti-Slip Pebbled Surface
- Exceptional Worker Comfort
- Insulating Honeycomb Backing


2500	COM	EODI	ZONE:	1/2"	thick
2300	COIV		LUNL.	1/4	LIIICI

Stock Number	Style	Approx. Size	Estimated Weight
2500-RE28	End	28" x 36"	12 lbs
2500-RE36	End	36" x 24"	12 lbs
2500-RC28	Center	28" x 36"	12 lbs
2500-RC36	Center	36" x 24"	12 lbs
2500-RS	Single	28" x 36"	12 lbs

Note: Not recommended for use under high heels or chairs.







1075 CUSHION COMFORT—Anti-fatigue Mats & Runners

- Custom or Standard Sizes
- Exceptional Worker Comfort
- Safety Bevel Edge all Sides
- Attractive Marbleized Surface
- Insulated Backing
- Durable Surface Bonded to Sponge Base

1075 CUSHION (COMFORT: 1/2" thick	
Size	Estimated Weight	
2' x 3'	7 lbs	
3′ x 5′	16 lbs	
4′ x 6′	27 lbs	
Cuts and Rolls		
24" wide	3 lbs / lf	
36" wide	5 lbs / lf	
48" wide	6 lbs / lf	

Rolls available up to 30 ft. long. This product is made to order. Please allow 3 to 4 weeks lead time.

Note: Not recommended for use under high heels or chairs. Not suitable for use in wet areas.

ANTI-FATIGUE TYPE 1075 CUSHION COMFORT

CROSS SECTION

LAMINATED VINYL TOP

SPONGE BASE


CHECK STANDS
WORK STATIONS
ASSEMBLY LINES
BEHIND COUNTERS
CUSTOM SIZES

Marbled Black

Solid Black

Marbled Blue

Marbled Dark Gray



TREDLITE – Sponge Vinyl Runners & Mats

Increase Comfort & Safety

- Insulates Against Cold or Noise
- Slip Resistant Surface Pebbled or Ribbed
- Economical

TREDLITE SPONGE VINYL RUNNERS & MATS					
Type No	Surface	Thickness	Size	Edge	Estimated Wt
		3/8"	24" x 60 ft		60 lbs
1025	Ribbed or	3/8"	36" x 60 ft	Rounded	97 lbs
	Pebbled	3/8"	48" x 60 ft	2 Sides	137 lbs
		3/8"	72" x 60 ft		186 lbs
		5/8"	24" x 60 ft		110 lbs
1026	Ribbed	5/8"	36" x 60 ft	Rounded	185 lbs
	Only	5/8"	48" x 60 ft	2 Sides	245 lbs
	Optional E	Sevel Edge can be	added to end of ru	nners above.	
1027	Ribbed or	3/8"	24" x 36"	Rounded	5 lbs
	Pebbled	3/8"	36" x 60"	4 Sides	10 lbs
					- "
1028	Ribbed	5/8"	24" x 36"	Rounded	6 lbs
	Only	5/8"	36" x 60"	4 Sides	14 lbs

ANTI-FATIGUE

TYPE 1025, 1026, 1027, 1028 TREDLITE



HOSTESS STATIONS

CASHIER STATIONS

CHECK STANDS

BEHIND COUNTERS

INDUSTRIAL AREAS





1053 CUSHION DIAMOND-DEKPLATE with Yellow Safety Edge 1054 CUSHION DIAMOND-DEKPLATE with Solid Color Top

Deeply embossed cushioned vinyl runner combines Anti-Fatigue comfort with excellent security under foot. The 1053 Yellow Edge option clearly dilineates and brings attention to areas requiring caution.

All Sides Beveled for Added Safety

Chemical Resistant Surface

NOT for Use in Wet Areas

10	053 & 1054 CUSHION	DIAMOND-DEKPLATE: 9/1	6" thick
Model	Approx. Size	Style	Est. Weight
1053	2′ x 3′	Black w/Yellow Edge	7 lbs
1053	2′ x 3′	Gray w/Yellow Edge	7 lbs
1053	3′ x 5′	Black w/Yellow Edge	16 lbs
1053	3′ x 5′	Gray w/Yellow Edge	16 lbs
1054	2' x 3'	Black Solid Color Top	7 lbs
1054	2' x 3'	Gray Solid Color Top	7 lbs
1054	3' x 5'	Black Solid Color Top	16 lbs
1054	3' x 5'	Gray Solid Color Top	16 lbs
1053	36" x 75'	Black w/Yellow Edge	248 lbs
1053	48" x 75'	Gray w/Yellow Edge	342 lbs
1054	36" x 75'	Black Solid Color Top	248 lbs
1054	48" x 75'	Gray Solid Color Top	342 lbs

This product is available in custom lengths. Some sizes/colors are made to order and have extended lead time.



1031 DURATRED - Golf Spike Resistant Rubber

- Rayon and Nylon Reinforced for Use in Heavy Traffic
- Spike and Cleat Resistant
- Extra Wide Corrugations for Easy Sweeping and Cleaning
- Slip Resistant

1031 DURATRED: 1/4" thick

Size Estimated Weight
36" x 22 ft 135 lbs

Note – Not grease or oil resistant.

Also available in Special Cuts.

ANTI-FATIGUE

TYPE 1053 & 1054

CUSHION

DIAMOND-DEKPLATE

CROSS SECTION

LAMINATED VINYL TOP



SPONGE BASE

CHECKSTANDS
WORK STATIONS
ASSEMBLY LINES
COUNTERS
CUSTOM SIZES

RUNNER MATTING

TYPE 1031

DURATRED

Black

GOLF COURSES
WEIGHT ROOMS
HORSE TRAILERS
HOCKEY RINKS
GENERAL
INDUSTRIAL



RUNNER **MATTING**

TYPE 1001 PRO-TEKT

Light Weight and Fine Textured.

Black

1001 PRO-TEKT- Cost Effective Slip Resistant Vinyl Runner

- Low Profile Reduces Trip Hazards
- Light Weight and Flexible

181 lbs

Pebble Surface adds Slip Resistance


72" x 60 ft

*	Cuts	Easily	for	Custom	Fit
---	------	--------	-----	--------	-----

1001110	-ILKI. I/O tillek
Size	Estimated Weight
36" x 60 ft	98 lbs
48" x 60 ft	105 lbs

1001 PRO-TEKT: 1/8" thick

Also available in Special Cuts. TOOLBOX LINER AISLES WALKAWAYS **WORK AREAS ASSEMBLY LINES**



KLEEN-RITE

Black

Durable and **Abrasion** Resistant.


1008 KLEEN-RITE – Textured Rubber Runner

- Non-Directional Pattern **Provides Safe Footing**
- Helps Absorb Noise

- Ideal for Anti-Slip Surface on Utility Equipment, Golf carts, etc.
- Protects Floors

Size	Estimated Weight
48" x 150 ft	345 lbs

Also available in Special Cuts.



CORRUGATED "DEEP GROOVE" RUNNERS

Floor Protection

Effectively Scrapes Debris from Shoes

Pliable

Cleans Easily

Promotes Safe Footing

1000 / 1010 CORRUGATED RUNNERS

Type No	Material	Size	Weight	Color	Thickness
1000	Rubber	24" x 150 ft	230 lbs	Black	1/8"
1000	Rubber	36" x 150 ft	308 lbs	Black	1/8"
1000	Rubber	48" x 150 ft	430 lbs	Black	1/8"
1000	Rubber	72" x 75 ft	380 lbs	Black	1/8"
1010	Vinyl	24" x 105 ft	146 lbs	Black	1/8"
1010	Vinyl	36" x 105 ft	228 lbs	Black	1/8"
1010	Vinyl	48" x 105 ft	294 lbs	Black	1/8"

Also available in Special Cuts.

EZY KLEEN "ROUND RIB" RUNNERS

Floor Protection

- Effectively Scrapes Debris from Shoes
- Resistant to many Acids and Chemicals
- Promotes Safe Footing


1011 EZY KLEEN RUNNERS					
Type No	Material	Size	Weight	Color	Thickness
1011	Vinyl	24" x 105 ft	136 lbs	Black	1/8"
1011	Vinyl	36" x 105 ft	213 lbs	Black or Gray	1/8"
1011	Vinyl	48" x 105 ft	280 lbs	Black	1/8"
1011	Vinyl	60" x 105 ft	457 lbs	Black	1/8"

Also available in Special Cuts.

Note: Rubber material tends to remain more pliable than vinyl in cold conditions and also resists curling, shrinking and separating. We do not recommend cementing or gluing these materials to floor.

RUNNER MATTING

TYPE 1000 RUBBER TYPE 1010 VINYL TYPE 1011 VINYL







ANTI-SLIP
TYPE 1051
DIAMOND PLATE

Black

Gray

Promotes

Safety and

Protects

Floors.

1051 DIAMOND PLATE - Vinyl Deckplate Runner

- Resistant to Normal Oils and Industrial Cleaners
- Embossed Deckplate Pattern
- Long Wearing Vinyl for Heavy Duty Use
- Attractive and Practical

1051 DIAMOND PLATE: 5/32" thick

Size	Estimated Weight	Alexander Maleka
36" x 75 ft	154 lbs	Also available in Special Cuts.
48" x 75 ft	240 lhs	



1060 MILITARY DIAMOND SWITCHBOARD

- Insulating for High Voltage Application, Max. 3000 VAC
- Proof Tested at 15,000 Volts over Entire Surface
- Dielectric Test 30,000 volts

- Tested to Mil-DTL-15562G Type III
- Oil, Ozone, Fire and Corona Resistant
- May be Exposed to Sulfuric Acid

1060 MILITARY DIAMOND SWITCHBOARD: 3/16" thick

Size	Estimated Weight	
36" x 75 ft	238 lbs	


Also available in Special Cuts.

SWITCHBOARD

TYPE 1060 MILITARY SWITCHBOARD

Attractive diamond deckplate surface pattern offers added slip resistance.

Gray



SWITCHBOARD

TYPE 1050
CORRUGATED
SWITCHBOARD

Black

1050 A.S.T.M. CORRUGATED SWITCHBOARD

- Protection against electrical shock around high voltage apparatus
- Conforms to OSHA requirements & tested to ASTM D-178 Type II Class II
- Meets all optional requirements for Ozone, Flame and Oil resistance
- Proof Tested at 20,000 VAC
- Maximum use voltage 17,000 VAC
- Dielectric Test Voltage 30,000 VAC

1050 CORRUGATED SWITCHBOARD: 1/4" thick

Size	Estimated Weight	
36" x 75 ft	390 lbs	

Also available in Special Cuts.

Protect
Your
Personnel



SWITCHBOARD

TYPE 1052
SMOOTH TOP
SWITCHBOARD

Black

Blue

1052 SMOOTH TOP SWITCHBOARD

- Meets requirements for Mil-DTL-15562G, Type II
- Durable Smooth Vinyl
- Flame and Abrasion Resistant

- Easy to Clean Smooth Surface
- Insulating for High Voltage Application Not Exceeding 3,000 volts

1052 SMOOTH TOP SWITCHBOARD: 1/8" thick

Size Estimated Weight
36" x 75 ft 232 lbs

Also available in Special Cuts.



2560 TILE LOCK – Interlocking Weight Room Matting System

- Durable Molded Rubber not Recycled
- Molded Safety Bevel Edge
- No Gluing, Easy Installation
- Low Maintenance, Clean with Soap and Water
- Protect Floors from Dropped Weights
- Anti-Slip Surface

2560 TILE LOCK: 3/8" thick

Section	Size	Estimated Weight
Full Block	2' x 2'	12 lbs
Border	1' x 2'	6 lbs
Corner (outside)	1' x 2' x 2'	9 lbs

This product is special order, allow 4 to 6 weeks lead time.

SPORTS MATTING


TYPE 2560
TILE LOCK

WEIGHT ROOMS

GYMS

NON-GREASE WORK STATIONS

REDUCES NOISE



1035 ENVIRO-GYM SPORTSFLOOR - Made from recycled

crumb rubber. This Easy-To-Install* sportsfloor is extremely durable and attractive. Plus it is eco-friendly.

- Recycled SVR Tire Rubber
- Indoor/Outdoor

- Easy to Clean, just Damp Mop and let Dry
- Solid Black Mats are 100% Recycled Material, Standard Ration Speckled Mats are 85% Recycled

1035 ENVIRO-GYM: 3/8" thick

Size	Color	Estimated Wt
48" x 50 ft	Solid Black	400 lbs
48" x 50 ft	Colored Speckled (20%)	400 lbs
Adhesive	4 gal Pail	52 lbs (covers 400 sq ft)

Full roll sales only. Special Order, allow 2-4 weeks lead time.

SPORTS MATTING

TYPE 1035 ENVIRO-GYM

GYMS
FITNESS STUDIOS
LOCKER ROOMS
DECKS & PATIOS
ICE RINKS
WEIGHT ROOMS
DECKS/PATIOS
ROOF WALKWAY


Colors

Solid Black

Red Speckled

Green Speckled

Blue Speckled



5051 TAC-MAT – Contaminate Control Dry Mat

- ❖ 4 Sets of 30 Disposable Peel-Off Sheets per Pad
- Thin Layers of Adhesive Coated Film Effectively Removes Dirt, Contaminants & Particulates from Shoes
- Adhesive Backing Secures Pad to Floor
- Water Based Adhesive

5051 TAC-MAT: 3/16" thick

Size	Estimated Weight	
18" x 36"	6 lbs	
26" x 45"	11 lbs	





402 SANI-MATE - Disposable Urinal & Commode Mats

- Up to 30 Day Protection
- ♦ Absorbant 50 oz Pad
- Eliminate Spot Mopping
- Odor Control
- Enhances Restroom Image
- Mats are Packed Six Per Case

	402 SANI-MATE	
Style	Size	Estimated Weight
402-I Urinal 402-II Commode	21" x 18-1/2" 23 -1/2" x 22"	8 lbs per cs/6 9 lbs per cs/6

SPECIALTY MATTING

TYPE 5051
TAC-MAT

CLEAN ROOMS
PHARMACEUTICALS
MICROELECTRONICS
FOOD
PROCESSING
MEDICAL
DUST CONTROL

Blue

White

Gray

SPECIALTY MATTING

TYPE 402
SANI-MATE

If Appearance Matters, Don't Leave Out the Restroom!

Black



INTERLOCKING TILES TYPE 2554 DRI-DEK®

WORK STATIONS
SHOWERS
ASSEMBLY LINES
BEHIND COUNTERS
SAUNAS
POOLS & SPAS
COMPARTMENTS
LOCKER ROOMS


2554 DRI-DEK® Interlocking "Snap Together" Vinyl Tiles


Flow-through Design for Best Drainage

Extensive Color Selection

- Excellent Slip Resistance from Wet Floor
- · ------
- EasyCut for Custom Installations
- Contains OXY-B1 for Mold, Mildew and Bacteria Protection
- Safety Bevel Edge and Corner Pieces help meet OSHA regs

2554 DRI-DEK®: 9/16" thick			
Description	Size	Estimated Weight	
TILE	12" x 12"	1 lbs.	
BEVEL EDGE	2" x 12"	4 oz.	
CORNER	2" x 2"	1 oz.	





INTERLOCKING TILES

TYPE 2557
POLY-LOK

WORK STATIONS
SHOWERS
INDUSTRIAL AREAS
BEHIND COUNTERS
ANIMAL CAGES
POOLS & SPAS
HORSE STALLS
LOCKER ROOMS

2557 POLY-LOK – Interlocking "Heavy Duty" Vinyl Tiles

- Excellent Slip Resistance from Wet Floors
- Indoor & Outdoor Use
- Not Affected by Heat, Cold, or Sun
- May be Cut for Custom Fit

- Safety Bevel Edge System Helps Reduce Tripping
- Open Grids for Best Drainage
- UV Stabilized and Fungus Resistant
- ♦ Made of 100% Recycled PVC


Style No.	Description	Size	Estima
	2557	POLY-LOK:	3/4" thick

Style No.	Description	Size	Estimated Weight	Color
2557HD	Tile, Heavy Duty*	12" x 12"	1.5 lbs.	Black
2557STD	Tile, Std. Duty	12" x 12"	1.5 lbs.	Black
2557STD	Tile, Std. Duty	12" x 12"	1.5 lbs.	Colors
2557CR 2557CR	Corner Ramp** Corner Ramp**	2 1/2" x 14" 2 1/2" x 14"	0.5 lbs. 0.5 lbs.	Black Colors***
2557ER 2557ER	Edge Ramp**	2 1/2" x 12" 2 1/2" x 12"	0.5 lbs. 0.5 lbs.	Black Colors***

- * May be used for forklift traffic.
- ** Specify MALE or FEMALE when ordering ramps.
- ** Not available in all colors.

Gre	en	
Yell	low	
Gra	y	
Bla	ck	





VIP
RED CLOUD

5-Year Warranty
against breakdown
from grease*

KITCHENS

COOKLINES

BARS

PREP AREAS

WAITRESS PICK-UP

ASSEMBLY LINES

BEHIND COUNTER

5000 VIP RED CLOUD – Ultimate Anti-Fatigue Solution

- Light Weight, Easy to Clean
- **❖** Tapered Safety Edge
- Drainage Holes
- Grease Proof


- Anti-Slip Textured Surface
- Non-Absorbent "Closed-Cell" Nitrile Rubber
- Extremely Comfortable

5000 VIP REDCLOUD: 3/4" thick

Size		Estimated Weight
	3′ x 5′	14 lbs

^{*}Prorated and mats must be maintained according to factory recommendations. NOTE: Not for use in wet areas. IMPORTANT: See cleaning requirements, Pg. 52.

Insist on the
Best when
Performance
and Quality
Matter.



TYPE 2200 VIP **BLACK CLOUD**

5-Year Warranty against breakdown from grease*

CASHIER STATIONS KITCHENS LABORATORIES **BARS PREP AREAS** WAITRESS PICK-UP ASSEMBLY LINES **BEHIND COUNTERS**

Black color does

not show dirt like

standard red mats.

Ideal for areas

exposed to

public view.

2200 VIP BLACK CLOUD – Ultimate Anti-Fatigue Solution

- Light Weight, Easy to Clean
- Tapered Safety Edge
- Drainage Holes or Solid Top
- Grease Proof

- Anti-Slip Textured Surface
- Non-Absorbent "Closed-Cell" Nitrile Rubber
- Extremely Comfortable

2200 VIP BLACK CLOUD: 3/4" thick

Product No.	Style	Size	Estimated Weight
2200-35	Solid Top	3' x 5'	14 lbs.
2200-35H	Drainage Holes	3' x 5'	14 lbs.
2200-23	Solid Top	2' x 3'	6 lbs.

*Prorated and mats must be maintained according to factory recommendations. NOTE: Not for use in wet areas. IMPORTANT: See cleaning requirements, Pg. 52.



2520 VIP DELUXE - Heavy Duty Rubber Anti-Fatigue & Anti-Slip

- 7/8" Overall Thickness
- Excellent Drainage
- Grease Proof/General Purpose Versions
- Anti-Slip Provides Safe Footing
- The Industry's "Work-Horse"

2521 VIP LITE – Light Duty version of our heavier mat above

♦ 1/2" Overall Thickness

Grease Resistant & General Purpose Versions

2520 VIP DELUXE / 2521 VIP LITE				
Product No.	Version	Size	Thickness	Estimated Weight
2520	VIP DELUXE	58 1/2" x 39"	7/8"	40 lbs
2520	VIP DELUXE	29" x 39"	7/8"	21 lbs
2521	VIP LITE	58 1/2" x 39"	1/2"	30 lbs
2521	VIP LITE	29" x 39"	1/2"	19 lbs

*Prorated and mats must be maintained according to factory recommendations. IMPORTANT: See Cleaning Requirements, Pg 52.

KITCHEN / INDUSTRIAL

TYPE 2520 VIP DELUXE

VIP DELUXE RED has a 5-Year Warranty against breakdown from grease*

VIP DELUXE BLACK has a 1-Year Warranty for general use in bars, and non-grease service areas*

RECOMMENDED USAGE VIP DELUXE - BLACK **BARS NON-GREASE SERVICE AREAS**

VIP DELUXE - RED **COOK LINES FRY STATIONS GREASY INDUSTRIAL AREAS**

TYPE 2521 VIP LITE

VIP LITE RED Warranted against breakdown from grease for 2 years in light grease applications.*

RECOMMENDED USAGE

VIP LITE - BLACK **BARS**

NON-GREASE SERVICE AREAS

VIP LITE - RED LIGHT GREASE AREAS 39



TYPE 3525
VIP TUFFDEK

VIP TUFFDEK RED 2-Year Warranty against breakdown from light grease*

VIP TUFFDEK BLACK

General Purpose – For use in bars, service areas

and any non-grease

3525 VIP TUFFDEK — Heavy Duty Rubber Anti-Fatigue & Anti-Slip

- Improved Productivity
- Grease Resistant or General Purpose

- ❖ 3/4" Thick
- The Ligher "Heavy Duty Mat"
- Excellent Drainage


3525 VIP TUFFDEK: 3/4" thick

Size	Estimated Wt
3′ x 5′	33 lbs
3' x 3'	21 lbs
3' x 2'	14 lbs

*Prorated and mats must be maintained according to factory recommendations. IMPORTANT: See Cleaning Requirements, Pg 52.

RESORTS WAITRESS PICK-UP PREP AREAS

kitchen / industrial area.



KITCHEN / INDUSTRIAL

ASSEMBLY LINES

TYPE 3520
VIP FLOORMATE

VIP FLOORMATE RED 2-Year Warranty against breakdown from moderate grease*

VIP FLOORMATE BLACK General Purpose — For use in bars, service areas and any non-grease kitchen / industrial area.

DISHWASH WAITRESS PICK-UP INDUSTRIAL PREP AREAS

3520 VIP FLOORMATE – Heavy Duty Rubber Anti-Fatigue & Anti-Slip

- Improved Productivity
- Grease Resistant and General Purpose

- ❖ 7/8" Thick
- Economical Alternative Thick Mat
- Drain Holes

3520 VIP FLOORMATE: 7/8" thick

Size	Estimated Wt
58-1/2" x 39"	41 lbs
29" x 39"	21 lbs



TYPE 2540
VIP GUARDIAN

2-Year Warranty against breakdown from grease*

LIGHT DUTY

KITCHENS

BARS

PREP AREAS

WAITRESS PICK-UP

ASSEMBLY LINES

BEHIND COUNTERS





Both Red and
Black Versions are
Grease Proof.

2540 VIP GUARDIAN – High Quality, Light Weight Grease Proof Mat

- Non-Absorbant Closed-Cell Rubber
- 100% Nitrile Grease Proof Formula
- **Excellent Drainage for Wet Areas**

- Reversible for Extended Life
- Low Profile, Only 1/4" Thick
- Anti-Slip & Anti-Fatigue


2540 VIP GUARDIAN: 1/4" thick

Size**	Estimated Weight
3' x 5'	18 lbs
3' x 10'	36 lbs
3' x 15'	55 lbs

^{*} Prorated and mats must be maintained according to factory recommendations.

IMPORTANT: See Cleaning Requirements, Pg. 52.

^{**} Sizes longer than 5 ft are seamed. Note: Not recommended for wheeled equipment traffic.



TYPE 4420 VIP DURALOK

2-Year Warranty
against breakdown
from grease*

Eliminates the Need for Extra Connectors or add-on Bevel.

KITCHENS

BARS

PREP AREAS

WAITRESS PICK-UP

ASSEMBLY LINES

BEHIND COUNTERS

BLACK - General Purpose For use in bars, service areas and any non-grease kitchen / industrial area.

RED - Grease Resistant
For use in light to
moderate grease
applications.

4420 VIP DURALOK - Heavy Duty Interlocking Matting

- ❖ 3/4" Overall Thick Rubber
- Excellent Drainage
- Grease Resistant And General Purpose Versions
- Center and End Sections Easily Accommodate Any Area
- Anti-Slip and Anti-Fatigue
- Molded Connector System
- Molded Bevel Edging or Stub Edge Style

4420 VIP DURALOK: 3/4" thick		
Size	Estimated Weight	
Bevel Edge Style: Center, End or Single 38" x 61"	50 lbs	
Stub Edge Style: Center, End or Single 3' x 5'	47 lbs	

^{*} Prorated and mats must be maintained according to factory recommendations. IMPORTANT: See Cleaning Requirements, Pg. 52.



VIP TOPDEK – Molded Bevel Edge Rubber Mats

- ♦ 1/2" Overall Thick Rubber
- Light Grease Resistant and **General Purpose Versions**
- Excellent Drainage

- Anti-Slip and Anti-Fatigue
- Heavier Senior or Light Weight **Junior Versions**

_	Туре	Size	Estimated Weight
	2522 SENIOR	3'x 5'	25 lbs
	2522 SENIOR	3'x 9'-10"	50 lbs
	2522 SENIOR	3'x 14'-8"	75 lbs
	2522 SENIOR	3'x 19'-6"	100 lbs

2530 VIP TOPDEK JUNIOR: 1/2" thick

Туре	Size	Estimated Weight
2530 JUNIOR	3'x 5'	20 lbs
2530 JUNIOR	3'x 9'-10"	40 lbs
2530 JUNIOR	3'x 14'-8"	60 lbs
2530 JUNIOR	3'x 19'-6"	80 lbs

Note: Sections larger than 5 ft. long are fused and will show a seam.

KITCHEN / **INDUSTRIAL**

TYPE 2522 VIP TOPDEK SENIOR TYPE 2530 VIP TOPDEK JUNIOR

RED - Grease Resistant See warranty applications.

Warranty: 2522 -

*1 year moderate grease

Warranty: 2530 -*1 year light grease


*Warranted against breakdown from grease.

The Most **Popular Mats** in the Industry!

DISHWASH **BARS PREP AREAS WAITRESS PICK-UP ASSEMBLY LINES BEHIND COUNTERS WORK STATIONS**

BLACK - General Purpose For use in bars, service areas and any non-grease kitchen / industrial area.

^{*} Prorated and mats must be maintained according to factory recommendations. IMPORTANT: See Cleaning Requirements, Pg. 52.




2523 VIP PRIMA - Connecting Rubber Mat System

- ♦ 1/2" Overall Thick Rubber
- Excellent Drainage
- Light Grease Resistant and General Purpose Versions
- Anti-Slip and Anti-Fatigue
- Light Weight for Easy Handling
- Snap Together to Easily Accommodate Any Area, Even 90 Degree Turns

	2523 VIP PRIMA: 3/8" thick
	2323 VII TRIMA. 370 tiller
Size	Estimated Weight
3′ x 3′	15 lbs
	2523 VIP PRIMA: 1/2" thick
Size	Estimated Weight
3′ x 5′	30 lbs

3x3 and 3x5 mats do not interlock to each other. 3x5 interlocks on the 3f ends but only to other 3x5 mats.



2535 HONEYCOMB - Medium Duty Anti-Slip/Anti-Fatigue

- Honeycomb Design Adds Product Strength
- Light to Medium Applications
- Grease Resistant and General Purpose Versions
- Anti-Slip Surface Provides Safe Footing
- Excellent Drainage

2535 HONEYCOMB: 9/16" thick	
Size	Estimated Weight
Available in General Purpose Brown or Red	
3' x 6'	32 lbs
3' x 4'	20 lbs
3' x 3'	15 lbs
3' x 2'	11 lbs

KITCHEN / INDUSTRIAL

TYPE 2523
VIP PRIMA

No Connectors to Lose!

BLACK - General Purpose For use in bars, service areas and any non-grease kitchen / industrial area.

RED - Grease Resistant For use in light grease applications.

LIGHT DUTY KITCHENS
BARS
PREP AREAS
WAITRESS PICK-UP
ASSEMBLY LINES
BEHIND COUNTERS

TYPE 2535 HONEYCOMB

BROWN - General Purpose For use in bars, service areas and any non-grease kitchen / industrial area.

RED - Grease Resistant For use in light grease applications.



TYPE 1631
NI-RIB
RUNNER



WALK-INS

TRANSITION AREAS

PREP AREAS

WAITRESS PICK-UP

SHOWERS

LOCKER ROOMS

BEHIND COUNTERS

1631 NI-RIB – Versatile Nitrile Rubber Safety Runner


- ♦ 1/4" Overall Thick Rubber
- Reversible Use Rib Side Up or Knob Side Up
- Grease Resistant for Areas of Minimal Exposure to Grease
- Light weight, Easy to Handle
- Anti-Slip "V" Rib surface Enhances Safety
- Available in Solid and Perforated
 Versions for Areas Requiring Drainage

	1631 NI	-RIB: 1/4" thick	
Туре	Size	Style	Estimated Weight
1631	36" x 60 ft	Solid	265 lbs
1631	48" x 60 ft	Solid	364 lbs
1631V	36" x 60 ft	Perforated	265 lbs
1631V	48" x 60 ft	Perforated	364 lbs

Also available in Special Cuts.

Note: Runners may be fused in sections.





TYPE 1640
REVERS-A-MAT

Reversible for Extended Life.

ASSEMBLY LINES
TRANSITION AREAS
WALK-IN COOLERS
PREP AREAS
WAITRESS PICK-UP
DISHWASH
BEHIND COUNTERS
BARS

Black: General Purpose

Red: Grease Resistant

1640 REVERS-A-MAT – Reversible Rubber Safety Runner

- ❖ 3/8" Overall Thick Rubber
- Light Weight, Easy to handle
- General Purpose or Grease Resistant for Areas Of Minimal Exposure To Grease
- Anti-Slip Knob Surface
- Anti-Fatigue for Worker Comfort
- Reduces Breakage of Dropped Objects
- **Excellent Drainage in Wet Areas**

1640 REVERS-A-MAT: 3/8" thick

Size Estimated Weight
36" x 64 ft 280 lbs

Also available in Special Cuts. Note: Runners may be fused in sections and show seam.



TYPE 1435
SLIP-GUARD

Brown

1435 SLIP-GARD – Mineral Coated Anti-Slip Runner

- Crushed Garnet Surface
- Crashea Garnet Sarrace
- Extra Heavy Duty
- Polyurethane Backing Remains Flexible
- Grease Resistant
- Promotes Safety

Also available in Special Cuts.

Size	Estimated Weight
3' x 5'	15 lbs
3' x 10'	31 lbs
36" x 40 ft	134 lbs

xible WET AREAS

FREEZERS

WASHING AREAS

RAMPS



KITCHEN / INDUSTRIAL

TYPE 6477
PORTAMAT
RACK

Speeds up handling, cleaning, and drying of kitchen, bar and industrial mats.

6477 PORTAMAT TRANSPORTER and WASH RACK

- Transport Your Soiled Mats with Ease
- 500 Lbs Capacity
- Zinc Plated
- 5" Swivel Casters

- Holds Up to 10 Large Mats (With Holes)
- 42" L X 28" W X 40" H
- ♦ 16 Gauge Cold Rolled 1" Tubular Steel
- Saves Time and Labor

6477 PORTAMAT TRANSPORTER

Type No.	Style	Estimated Weight
6477-KD	Knock Down	51 lbs
6477	Assembled	50 lbs

Fully Assembled or Knock Down





CUTTING BOARDS

TYPE 501, 502, 503 **RUBBER-CUT**

RESTAURANT
GRADE QUALITY
BAKERIES
SANDWICH STATIONS
STEAM TABLES
PREP AREAS

CUTTING BOARDS

TYPE 501P, 502P, 503P PLASTI-CUT

CUTTING BOARDS – Rubber

- All rubber cutting board
- **⋄** Soft food grade rubber
- * Texture provides flexibility
- Won't absorb liquids or odors
- Grease proof
- Tan high density Nontoxic
- Certified by NSF International

- Preserves knife edge longer
- Can be resurfaced by sanding
- Reversible
- Dishwasher safe
- Lasts longer than wood or plastic
- Warp resistant

CUTTING BOARDS – Polyethylene

- White High Density Thermoplastic
- Warp Resistant

- Textured to Reduce Knife Slippage
- Non Toxic and Non Absorbent

SIZE	Type	Estimated Wt	Type	Estimated Weight
12" x 18" x 1/2"	501P	4 lbs	501	6 lbs
15" x 20" x 1/2"	501P	6 lbs	501	8 lbs
18" x 24" x 1/2"	501P	8 lbs	501	12 lbs
48" x 96" x 1/2" (plastic only)	501P	79 lbs	N/A	_
Custom Sizes 1/2"	501P	2.5 lbs / sq ft	501	3.2 lbs / sq ft
12" x 18" x 3/4"	502P	6 lbs	502	8 lbs
15" x 20" x 3/4"	502P	8 lbs	502	11 lbs
18" x 24" x 3/4"	502P	12 lbs	502	17 lbs
48" x 96" x 3/4" (plastic only)	502P	119 lbs	N/A	_
Custom Sizes 3/4"	502P	3.8 lbs / sq ft	502	4.7 lbs / sq ft
12" x 18" x 1"	503P	8 lbs	503	11 lbs
15" x 20" x 1"	503P	10 lbs	503	15 lbs
18" x 24" x 1"	503P	15 lbs	503	22 lbs
48" x 96" x 1" (plastic only)	503P	158 lbs	N/A	_
Custom Sizes 1"	503P	5.0 lbs / sq ft	503	6.3 lbs / sq ft



SHELF & CASE LINER

TYPE 2553 **FLEX-TILE**

GLASSWARE DRYING

BENCH TOPS

SHELVES

COMPARTMENTS

STORE ROOMS


DRAWERS

2553 FLEX-TILE - Heavy Duty "Snap-Together" Liner Tile

- Durable PVC Vinyl
- Reduces Noise
- Easily Cut to Size
- Tiles "Snap-Together" to Accommodate Any Area
- Excellent Drainage and Air Circulation
- Textured Surface to Reduce Slippage

2553 FLEX-TILE: 9/16" thick

Size	Estimated Weight
12" x 12"	1 lbs



110/220 CASE LINER – Reduces Slippage in Display Cases

- Non-Slip Weave-Bubble Pattern
- Prevents Slipping on Trays

Mildew Resistant

Washable

Easily Cut to Size

- Available In Light & Heavy Duty Versions
- Pvc Coated Polyester Scrim

	CASI	LINER		
Type	Style	Size	Estimated Weight	
110	Light Duty6 oz / sq yd	36" x 60 ft	9 lbs	
220	Heavy Duty 12 oz / sq yd	36" x 60 ft	15 lbs	

SHELF & CASE LINER

TYPE 110
CASE LINER
TYPE 220
CASE LINER

DRAWER LINER

DELI CASES

MEAT CASES

PRODUCE SHELVES

DISPLAY CASES



WATERHOSE

TYPE 724547
TEMPRA FLEX
3/4" HOSE
TYPE 724311
TEMPRA FLEX
5/8" HOSE

TEMPRA-FLEX HOT WATER HOSES

HEAVY DUTY

- ❖ 3/4" Inside Diameter
- 200°f Hot Water Rating
- Color: Red

REGULAR DUTY

- **♦** 5/8" Inside Diameter
- 200°f Hot Water Rating
- Color: Red

Solid Brass
Coupling
Commercial
Grade.

TEMPRA-FLEX HOSES			
Model	Style	Size	Estimated Weight
724547	Heavy Duty	3/4" x 50 ft	12 lbs
724311	Regular Duty	5/8" x 50 ft	12 lbs
724546	Standard Duty	3/4" x 25 ft	8 lbs





NOZZLE
TYPE 8155
NOZZLE
TYPE 572-NOZ
STANDARD

HOSE NOZZLE – TWIST TYPE BRASS

- Solid Heavy Brass for Rugged Performance
- Double O-Ring
- Positive Shut-Off

- Rustproof
- Fine Mist to Full Stream
- Precision Machined

	HOSE NOZZLES
Model	Estimated Weight
8155	.5 lbs
572-NOZ	.5 lbs

Reliable
Premiere
Brass.



ACCESSORIES

TYPE 307
WONDER-GRIP
TYPE 305
STAY-PUT BACKING
TYPE 200
DOUBLE FACE TAPE
TYPE 300
HOOK & LOOP

WONDER-GRIP – stabilizes mats over carpeted surfaces

- Loose Lay Under Vinyl Backed Mat
- High Tech Adhesive won't Transfer to Carpet

- Helps Prevent Movement and Creeping
- Easily Cuts to Size

307 WONDER-GRIP - No Slip Anti-Skid Backing

Model	Size	Estimated Weight
307R-6	72" x 100 ft	30 lbs
307F-2	24" wide	.10 lbs Lf
307F-3	36" wide	.15 lbs Lf
307F-4	48" wide	.20 lbs Lf
307F-6	72" wide	.30 lbs Lf



303 STAT-FUT BACKING	
Weight	
.1 sq. ft	

Note: Stay-Put backing is applied with special adhesives which may cause discoloration or staining on some floor surfaces. To order: When ordering a new mat, specify that you need STAY-PUT BACKING applied.

HOOK & LOOP TAPE

Pressure Sensitive.



300 HO	OK & LOOP TAPE	
Style	Size	Weight
300H Hook	1" x 150 ft	2.4 lbs
301L Loop	1" x 150 ft	2.4 lbs

DOUBLE FACE TAPE

Pressure Sensitive.



200	DOUBLE FACI	E TAPE
Size		Weight
2" x 7	'5 ft	1 lbs

Care, Replacement & Warranty Information

SALES TOOLS

FULL LINE CATALOG: May now be viewed via 1) Hard Copy, 2) On Line at www.cactusmat.com
INDIVIDUAL SALES SHEETS: Available on key products and may be imprinted for promotional purposes.

SAMPLE RINGS: Complete line or customized for your specific marketing project.

KITCHEN/INDUSTRIAL MATS: REPLACEMENT WARRANTY

Products designated as "grease proof" or "grease resistant" should be selected according to anticipated exposure to kitchen and industrial greases and oils. We never recommend any GENERAL PURPOSE black mats for use in any grease application. GREASE RE-SISTANT mats are designed for limited exposure to oils, while GREASE PROOF mats are the best choice for durability when exposure to grease and oil is heaviest. Any mat not properly maintained or used improperly will not yield the service life desired.

Replacement Warranty for Kitchen/Industrial mats: Cactus Mat's warranty is prorated and limited to the remaining warranty period from date of purchase. At the factory's discretion, replacement or credit will be extended equal to the prorated remaining period of coverage.

Note: Improper application, maintenance, handling, cutting, folding, exposure to chemicals* or solvents* or cleaning in dishwashers will shorten the usable life of the product, and will not be covered under this replacement warranty. Warranty claims must be preauthorized by factory for return and shipped freight prepaid for inspection and evaluation.

CUTTING BOARDS: CARE AND CLEANING of PLASTIC AND RUBBER BOARDS

Wash boards using all purpose detergent and warm water, then wipe with sanitizer diluted with water.

DO NOT – use dishwasher, use bleach or chlorine at full strength, use cleavers and axes, expose to high heat, or stand boards larger than 18" x 24" on edge. Allow a minimum of 1" space between heated surface and board.

Recommended support of "shelf" type boards:

1/2" thick boards – support every 6", 3/4" boards every 12", and 1" boards every 18".

GENERAL RECOMMENDED CARE for products found in this catalog:

	How to clean	Cleaner	<u>Frequency</u>	<u>Drying</u>
CARPET MATS –	Vacuum, Hose/Shampoo Carpet extractor	Water based detergent or shampoo	As needed	Allow to fully dry before use
VINYL MATS –	Sweep, damp mop	Mild detergent and warm water.	As needed	Allow to fully dry before use

KITCHEN MATS: CARE & CLEANING INSTRUCTIONS

Grease Resistant or Grease Proof matting subjected to grease and oil must be cleaned, both sides, on a regular basis (daily for busy commercial use), with **warm water**, a deck brush, and a mild detergent absent of bleach, chlorine or butyl.

For maximum performance, mats should be cleaned daily using a mild detergent, warm water and a deck brush to remove all grease. Mats not cared for properly (grease cleaned off daily), or use of mats not designed for greasy areas, may not provide the service you require and will not be covered by any warranty.

Any mat that is worn, damaged, or presents a tripping hazard should be removed from service immediately.

DO NOT: Fold Mats, use bleach or chlorine solutions, or wash in dishwasher. Do not use a degreaser. Do not steam clean (power wash) more than once per week. Do not place mats on floors treated with no rinse enzyme cleaner.

STAINING: Some vinyl floors may not be compatible with rubber mats and staining may occur. Buyer assumes responsibility should staining result.

Note: The above are general guidelines. Some of our products come with specific care and maintenance instructions which should be followed for maximum product life and service.

^{*} please consult with factory for specific information prior to making purchase.

CACTUS MAT MFG. CO.

EFFECTIVE: March 2022 Supersedes Catalog 75, April 2015

CORPORATE OFFICE/MAIN PLANT

930 West Tenth Street Azusa, CA 91702

Phone: (626) 969-0444 Toll Free: (877) 827-3416

Web Site: www.cactusmat.com e-mail: cactuskid@cactusmat.com

Terms & Conditions

- 1. TERMS: Net 30 days. We accept the following credit cards: MasterCard, VISA with a 3% processing fee.
- FOB: All shipments are FOB shipping point; Azusa, CA. (or as designated)
- 3. FREIGHT: Collect or 3rd Party, please specify carrier and any special handling requirements* on PO. FedEx or UPS shipments will be made on a Prepay & Add basis, unless consignee billing is requested. We are not responsible for carrier accessorial charges, e.g. notify, redelivery, delays, sort & segregate, special services, etc. *Shipments to schools, remote locations, government installations, residential, lift gates, etc are not included in prepaid freight.
- MINIMUM ORDER: \$50.00. Orders less than \$50.00 will be processed with the addition of a \$20.00 (net) charge.
- RETURNED GOODS: Please request RGA (Return Goods Authorization) within 60 days of purchase. Unauthorized returns will not be accepted. Authorized returns are subject to a 30% Restocking Fee, with a minimum charge of \$20.00. Special orders or custom cut material is not returnable.
- DROP SHIPMENTS: We are pleased to process Drop Shipments for our dealers at no extra cost, (applicable freight charges not included).
- DAMAGE or SHORTAGES: Title to goods changes to the consignee at time of pick-up by carrier. Please file claim for loss or damage with the delivering carrier. Always annotate damage/shortage on delivery receipt.
- FRACTIONAL INCH DIMENSIONS: For pricing purposes, fractional inches will be rounded up to the next full foot increment. (except cutting boards, which will be rounded to the next full inch).
- 9. TOLERANCES, WEIGHTS & COLORS: Dimensions, weights and color representations are approximations only. Dye lots change, and no color match guarantee is implied on any order.
- 10. WARRANTY: All merchandise is warranted for a period of one year or as otherwise indicated against manufacturing defects (not a wear quarantee). Claims are subject to our inspection and approval, and must be supported by proof of purchase. Our liability, at the discretion of Cactus Mat, is limited to replacement, credit or repair of defective material on a PRORATED BASIS. Any stated warranty covers manufacturer's defects only, not wear. Misuse, improper application, improper care and maintenance will void the warranty.
- 11. PRODUCT SELECTION AND USE: The dealer and or consumer is responsible for determining that the product purchased is proper for the intended application.
- 12. STAINING: Interaction of physical properties of mats and floors may occasionally cause staining or discoloration of the floor. This is not an indication that the floor mat is defective, nor can a potential problem be determined in advance. Buyer assumes all responsibility should staining occur.
- 13. GLUING MATS TO FLOOR: Unless otherwise indicated, mats should NOT be glued down. Expansion and/or contraction could cause buckling and create a safety hazard.
- 14. PRICES and SPECIFICATIONS subject to change without notice.

ANY MAT THAT BECOMES DAMAGED, DOES NOT LIE FLAT OR IS WORN ENOUGH TO PRESENT A HAZARD, WARNING: SHOULD BE REMOVED IMMEDIATELY. BUYER HAS THE RESPONSIBILITY TO DETERMINE THE SUITABILITY OF THE PRODUCT AND ASSUMES ANY LIABILITY IN CONNECTION WITH SUCH USE.

